# Irreducible 3-body Force Contributions to the Self-Energy

### F. Raimondi and C. Barbieri

Department of Physics, University of Surrey, Guildford GU2 7XH, United Kingdom

#### Abstract

The inclusion of three-nucleon forces (3NFs) in *ab initio* many-body approaches is a formidable task, due to the computational load implied by the treatment of their matrix elements. For this reason, practical applications have mostly been limited to contributions where 3NFs enter as effective two-nucleon interactions. In this contribution, we derive the algebraic diagrammatic construction (ADC) working equations for a specific Feynman diagram of the self-energy that contains a fully irreducible three-nucleon force. This diagram is expected to be the most important among those previously neglected, because it connects dominant excited intermediate state configurations.

**Keywords:** Self-consistent Green's function; algebraic diagrammatic construction; three-nucleon forces; computational physics; ab initio nuclear theory

## 1 Introduction

The strong connection between advances in theoretical frameworks and empowering of the computational resources has emerged as one of the pillars for the future development of the nuclear theory [1]. Different methods, such as the no-core shell model [2], coupled cluster [3], in-medium similarity renormalization group [4] and self-consistent Green's function (SCGF) formalism [5,6], have been extended in recent years by finding efficient algorithms capable to handle the dimensionality of the nuclear many-body problem. Most of these efforts involved novel developments of many-body formalism. In the context of the SCGF theory applied to nuclei, different applications are currently explored. For instance, the extension of the SCFG to encompass the concept of quasiparticle in the sense of the Bogoliubov formalism, opens the possibility to study the open shell nuclei via the solution of the Gorkov equation [7]. Another possibility is a description of nuclear states in the continuum, such as electromagnetic excitations and one-nucleon elastic scattering [8]. Also the impact of three-nucleon forces (3NFs) on the mechanism of the saturation in nuclear matter [9] and on the correlations of finite nuclei [10,11] has been extensively studied.

The formalism required for the inclusion of the 3NFs in the SCGF has been laid down in Ref. [12], where the treatment of the 3NFs in terms of effective (i. e., averaged) one- and two-nucleon forces (2NFs) is described, along with the corresponding

Proceedings of the International Conference 'Nuclear Theory in the Supercomputing Era — 2016' (NTSE-2016), Khabarovsk, Russia, September 19–23, 2016. Eds. A. M. Shirokov and A. I. Mazur. Pacific National University, Khabarovsk, Russia, 2018, p. 36.

http://www.ntse-2016.khb.ru/Proc/Barbieri.pdf.

Feynman rules for the perturbative expansion of the single-particle (s.p.) propagator. However, the working equations for interaction-irreducible 3NFs (i. e., those diagrams that cannot simplify into effective forces) have not been investigated to date. In this work we derive the working equations of one such self-energy Feynman diagram that contains a 3NF insertion not implicitly included in the effective 2NFs. Among the diagrams featuring interaction-irreducible 3NFs, we focus here on the one which is believed to be dominant, according to the energy required to excite the intermediate particle-hole configurations in the diagram. The equations are cast according to the algebraic diagrammatic construction (ADC) method, a scheme devised in quantum chemistry and applied for the first time to the perturbative expansions of the twoparticle (polarization) propagator [13] and one-body propagator [14] of finite Fermi systems. The ADC allows for an efficient organization of different correlation terms in the description of the self-energy, corresponding to Feynman diagrams with different topologies such as ladder and ring series. Within this scheme, the nuclear Dyson equation is reformulated as an energy-independent Hermitian eigenvalue problem. This simplifies the numerical solution, without resorting to the time-consuming algorithms that scan the entire energy spectrum in search for each pole separately. The increased dimensionality of the eigenvalue problem can be kept under control with the help of large-scale diagonalization algorithms, such as Lanczos or Arnoldi.

We present a brief overview of the SCGF formalism in Section 2, covering the expressions of the Dyson equation and the irreducible self-energy. In Section 3 we review the ADC(n) formalism up to orders n = 2 and 3, and we outline the procedure to find the working equations for the elements for the Dyson matrix [see Eq. (19) below]. These working equations are given in Section 4.1 for n = 2 and Section 4.2 for n = 3. The formalism at the second order is worked out in full, while at the third order we limit ourselves to the set of diagrams that involve two-particle–one-hole (2p1h) and two-hole–one-particle (2h1p) intermediate configurations to illustrate the approach. In particular, we focus on the interaction-irreducible 3NF Feynman diagram that was neglected in previous works. Finally, the conclusions are given in Section 5.

# 2 Basic concepts of Green's function theory

In a microscopic approach, the description of the dynamics of nucleus is based on a realistic interaction among the nucleons, which in principle contains different components, from the 2NF sector until the full N-body interaction. Here, we consider up to 3NFs and start from the nuclear Hamiltonian

$$\hat{H} = \hat{T} + \hat{V} + \hat{W},\tag{1}$$

with  $\hat{T}$  the kinetic energy part,  $\hat{V}$  the 2NF and  $\hat{W}$  the 3NF.

In order to treat the interaction perturbatively, we introduce the first approximation, based on the concept of the mean field felt by the nucleons as an effective external potential produced by the nuclear medium itself. Accordingly, the Hamiltonian is written as

$$\hat{H} = \sum_{\alpha\beta} h^{(0)}_{\alpha\beta} a^{\dagger}_{\alpha} a_{\beta} - \sum_{\alpha\beta} U_{\alpha\beta} a^{\dagger}_{\alpha} a_{\beta} + \frac{1}{4} \sum_{\substack{\alpha\gamma\\\beta\delta}} V_{\alpha\gamma,\beta\delta} a^{\dagger}_{\alpha} a^{\dagger}_{\gamma} a_{\delta} a_{\beta} + \frac{1}{36} \sum_{\substack{\alpha\gamma\epsilon\\\beta\delta\eta}} W_{\alpha\gamma\epsilon,\beta\delta\eta} a^{\dagger}_{\alpha} a^{\dagger}_{\gamma} a^{\dagger}_{\epsilon} a_{\eta} a_{\delta} a_{\beta}, \quad (2)$$

with  $\hat{h}^{(0)} \equiv \hat{T} + \hat{U}$  being the mean field part, while the remaining terms give the residual interaction, which is treated in a perturbative way. The mean field part is given by the sum of the kinetic energy T and the auxiliary potential U, defining the dynamics of the zeroth-order propagator  $g^{(0)}$  introduced below, which is referred to as a mean-field reference state. In Eq. (2),  $V_{\alpha\gamma,\beta\delta}$  and  $W_{\alpha\gamma\epsilon,\beta\delta\eta}$  are the *antisymmetrized* matrix elements of the 2N and 3N forces respectively, with the Greek indices  $\alpha,\beta,\gamma,\ldots$  labeling a complete set of s. p. states defining the model space used in the computation.

The peculiarity of the self-consistent Green's functions approach consists in including the solution of the dynamics of the A and  $A \pm 1$  nucleons systems from the start and on the same footing. This information is conveyed by the one-body propagator, or two-point Green's function. The latter is defined as the matrix element of the time-ordered product  $(\mathcal{T})$  of an annihilation and creation field operators a(t)and  $a^{\dagger}(t)$  with respect to the fully correlated A-body wave function  $|\Psi_0^A\rangle$  in the ground state, i.e.,

$$g_{\alpha\beta}(t-t') = -\frac{i}{\hbar} \langle \Psi_0^A | \mathcal{T} \left[ a_\alpha(t) a_\beta^{\dagger}(t') \right] | \Psi_0^A \rangle.$$
(3)

The function in Eq. (3) is describing both the propagation of a particle created at time t' in the quantum state  $\beta$  and destroyed at a later time t in the quantum state  $\alpha$ , and the propagation of a hole moving in the opposite time direction for t' > t. This is why  $g(\tau)$  also takes the name of one-body propagator.

The time-coordinate representation in Eq. (3) can be Fourier-transformed to the energy domain in order to obtain the Lehmann representation of the Green's function,

$$g_{\alpha\beta}(\omega) = \sum_{n} \frac{\langle \Psi_{0}^{A} | a_{\alpha} | \Psi_{n}^{A+1} \rangle \langle \Psi_{n}^{A+1} | a_{\beta}^{\dagger} | \Psi_{0}^{A} \rangle}{\hbar\omega - (E_{n}^{A+1} - E_{0}^{A}) + \mathrm{i}\eta} + \sum_{k} \frac{\langle \Psi_{0}^{A} | a_{\beta}^{\dagger} | \Psi_{k}^{A-1} \rangle \langle \Psi_{k}^{A-1} | a_{\alpha} | \Psi_{0}^{A} \rangle}{\hbar\omega - (E_{0}^{A} - E_{k}^{A-1}) - \mathrm{i}\eta},$$
(4)

which contains the relevant spectroscopic informations of the A- and  $(A \pm 1)$ -body systems, contained in the transition amplitudes,

$$\mathcal{X}^{n}_{\beta} \equiv \langle \Psi^{A+1}_{n} | a^{\dagger}_{\beta} | \Psi^{A}_{0} \rangle \tag{5}$$

and

$$\mathcal{Y}^k_{\alpha} \equiv \langle \Psi^{A-1}_k | a_{\alpha} | \Psi^A_0 \rangle, \tag{6}$$

which are the overlap integrals related to the probability of adding a particle to an orbital  $\beta$  or removing it from an orbital  $\alpha$  in a system with A particles. In the following, we will use the common notation,

$$\mathcal{Z}_{\alpha}^{i=n,k} \equiv \begin{cases} (\mathcal{X}_{\alpha}^{n})^{*} \\ \mathcal{Y}_{\alpha}^{k}, \end{cases}$$
(7)

with the index i valid for both forward-in-time (particle attachment) and backwardin-time (nucleon removal) processes. Note that we use n to denote particle states and k for hole states. The denominators in Eq. (4) contain also the one-nucleon addition and removal energies

$$\varepsilon_n^+ \equiv (E_n^{A+1} - E_0^A) \tag{8}$$

and

$$\varepsilon_k^- \equiv (E_0^A - E_k^{A-1}),\tag{9}$$

from which one can derive the eigenvalues corresponding to the correlated wave functions  $|\Psi_n^{A\pm1}\rangle$ , once the ground state energy  $E_0^A$  of  $|\Psi_0^A\rangle$  is known. In the following, we will use the compact notations of Eqs. (5)–(9) to present our equations.

The s. p. Green's function (4) is completely determined by solving the Dyson equation,

$$g_{\alpha\beta}(\omega) = g_{\alpha\beta}^{(0)}(\omega) + \sum_{\gamma\delta} g_{\alpha\gamma}^{(0)}(\omega) \Sigma_{\gamma\delta}^{\star}(\omega) g_{\delta\beta}(\omega), \qquad (10)$$

which is a non-linear equation for the correlated propagator,  $g(\omega)$ . The unperturbed propagator  $g^{(0)}(\omega)$  is the propagator corresponding to the Hamiltonian  $h^{(0)}$  defining the reference state. The irreducible self-energy  $\Sigma^{\star}(\omega)$  encodes the effects of the nuclear medium on the propagation and is equivalent to the optical potential for the states in the continuum [8, 15].

The irreducible self-energy can be separated in a term which is time-independent,  $\Sigma^{\infty}$ , and an energy-dependent part  $\widetilde{\Sigma}(\omega)$  containing contributions from the dynamical excitations given by the intermediate state configurations (ISCs) within the system:

$$\Sigma^{\star}_{\alpha\beta}(\omega) = \Sigma^{\infty}_{\alpha\beta} + \widetilde{\Sigma}_{\alpha\beta}(\omega). \tag{11}$$

An inspection of the Dyson equation (10) shows that the self-energy contains all the effects on the propagation of the s. p. that go beyond the mean-field description: for this reason the self-energy can be regarded as an effective potential enriching the unperturbed propagator with many-body correlations and turning it into the "dressed" propagator. If the exact  $\Sigma^*(\omega)$  is know, Eq. (10) yields the equivalent of the exact solution of the Schrödinger equation.

## 3 ADC formalism as matrix eigenvalue problem

In the following we apply the algebraic diagrammatic construction to the dynamic (i.e., energy-dependent) part of the irreducible self-energy of Eq. (11). For this purpose, we write  $\tilde{\Sigma}(\omega)$  in the most general form of its spectral representation,

$$\widetilde{\Sigma}_{\alpha\beta}(\omega) = \sum_{jj'} \mathbf{M}_{\alpha j}^{\dagger} \left[ \frac{1}{\hbar \omega \mathbb{1} - (E\mathbb{1} + \mathbf{C}) + i\eta \mathbb{1}} \right]_{jj'} \mathbf{M}_{j'\beta} + \sum_{kk'} \mathbf{N}_{\alpha k} \left[ \frac{1}{\hbar \omega \mathbb{1} - (E\mathbb{1} + \mathbf{D}) - i\eta \mathbb{1}} \right]_{kk'} \mathbf{N}_{k'\beta}^{\dagger}.$$
(12)

At this stage, the expression in Eq. (12) is a formal decomposition defining two types of matrices with respect to the ISCs j, j'(k, k'): the coupling matrix  $\mathbf{M}_{j\alpha}$  ( $\mathbf{N}_{\alpha k}$ ), and the interaction matrix  $\mathbf{C}_{jj'}$  ( $\mathbf{D}_{kk'}$ ) for the forward-in-time (backward-in-time) part of the self-energy. The coupling matrices couple the initial and final s. p. states of the propagator to the ISCs, while the interaction matrices  $\mathbf{C}$  and  $\mathbf{D}$  contain the matrix elements of the residual interactions (up to 3NFs) among the ISCs themselves. In general, ISCs are multiparticle-multihole excitations resulting from the same-time propagation of fermion lines within Feynman diagrams. For nucleon addition, with M + 1 particles and M holes, (M + 1)pMh, their unperturbed energies are

$$E_j = \varepsilon_{n_1}^+ + \varepsilon_{n_2}^+ + \dots + \varepsilon_{n_M}^+ + \varepsilon_{n_{M+1}}^+ - \varepsilon_{k_1}^- - \varepsilon_{k_2}^- - \dots - \varepsilon_{k_M}^-,$$
(13)

and similarly for nucleon removal. In the following we will make use of the shorthand notation for the forward-in-time terms (corresponding to particle attachment)

$$\left. \begin{array}{l} r, r' \equiv (n_1, n_2, k_3) \\ q, q' \equiv (n_1, n_2, n_3, k_4, k_5) \end{array} \right\} \ j \ j'$$

$$(14)$$

and

1

$$\left. \begin{array}{l} s, s' \equiv (k_1, k_2, n_3) \\ u, u' \equiv (k_1, k_2, k_3, n_4, n_5) \end{array} \right\} k k'$$

$$(15)$$

for the backward-in-time terms (i.e., for particle removal). For instance,  $j \equiv (n_1, n_2, k_3)$ in the coupling matrix  $\mathbf{M}_{(n_1, n_2, k_3)\alpha}$  connects a s. p. state  $\alpha$  to an intermediate state composed by a 2p1h configuration. Each ISC gives a different term in Eq. (12), with the configurations 3p2h, 4p3h and so on pertaining to more complicated, but also energetically less important, intermediate states.

While the energy-dependence in the self-energy is a direct consequence of the underlying dynamics in the many-body system, it gives rise to a major computational bottleneck. In order to find all the poles of the propagator in Eq. (10), one should scan the energy plane with an extremely fine mesh, therefore the direct search of the s. p. energies in this way would be costly, with the possibility to leave some solutions undetected. For this reason it is convenient to rearrange the Dyson equation in a matrix form independent of energy. This is achieved by introducing the eigenvector

$$\mathbf{Z}^{i\dagger} \equiv \begin{pmatrix} \mathcal{Z}^{i\dagger}_{\delta} & \mathcal{W}^{i\dagger}_{r} & \mathcal{W}^{i\dagger}_{s} & \mathcal{W}^{i\dagger}_{q} & \mathcal{W}^{i\dagger}_{u} & \cdots \end{pmatrix}$$
(16)

with the first component given by the transition amplitudes of Eq. (7). The other components contain the information on the ISCs propagated through  $\widetilde{\Sigma}(\omega)$  but evaluated at the specific quasiparticle energy  $\varepsilon_i^{\pm}$  of each solution,

$$\mathcal{W}_{j}^{i} \equiv \mathcal{W}_{j}(\omega)|_{\hbar\omega=\varepsilon_{i}} = \sum_{j'} \left[ \frac{1}{\hbar\omega\mathbb{1} - (E\mathbb{1} + \mathbf{C})} \right]_{jj'} \mathbf{M}_{j'\delta} \mathcal{Z}_{\delta}^{i} \bigg|_{\hbar\omega=\varepsilon_{i}},$$
(17)

and

$$\mathcal{W}_{k}^{i} \equiv \mathcal{W}_{k}(\omega)|_{\hbar\omega=\varepsilon_{i}} = \sum_{k'} \left[ \frac{1}{\hbar\omega\mathbb{1} - (E\mathbb{1} + \mathbf{D})} \right]_{kk'} \mathbf{N}_{k'\delta}^{\dagger} \mathcal{Z}_{\delta}^{i} \bigg|_{\hbar\omega=\varepsilon_{i}}.$$
 (18)

The task now is to diagonalize the following matrix, being equivalent to the original

eigenvalue problem [16],

$$\epsilon_{i} \mathbf{Z}^{i} = \begin{pmatrix} \varepsilon^{(0)} + \Sigma_{\alpha\delta}^{\infty} & \mathbf{M}_{\alpha r}^{\dagger} & \mathbf{N}_{\alpha s} & \mathbf{M}_{\alpha q}^{\dagger} & \mathbf{N}_{\alpha u} & \cdots \\ \mathbf{M}_{r'\alpha} & E_{r} \delta_{rr'} + \mathbf{C}_{rr'} & \mathbf{C}_{r'q} & \cdots \\ \mathbf{N}_{s'\alpha}^{\dagger} & E_{s} \delta_{ss'} + \mathbf{D}_{ss'} & \mathbf{D}_{s'u} & \cdots \\ \mathbf{M}_{q'\alpha} & \mathbf{C}_{q'r} & E_{q} \delta_{qq'} + \mathbf{C}_{q'q} & \cdots \\ \mathbf{N}_{u'\alpha}^{\dagger} & \mathbf{D}_{u's} & E_{u} \delta_{uu'} + \mathbf{D}_{u'u} & \cdots \\ \vdots & \vdots & \vdots & \ddots & \end{pmatrix} \mathbf{Z}^{i},$$

$$(19)$$

with the normalization condition

$$\sum_{\alpha\beta} (\mathcal{Z}^i_{\alpha})^{\dagger} \, \mathcal{Z}^i_{\beta} + (\mathcal{W}^i_j)^{\dagger} \, \mathcal{W}^i_j + (\mathcal{W}^i_k)^{\dagger} \, \mathcal{W}^i_k + \dots = 1.$$
(20)

With the procedure outlined above and the introduction of the eigenvector  $Z^i$  of Eq. (16), each energy eigenvalue is now related to an eigenvector of larger dimension. Once Eq. (19) is diagonalized, its eigenvalues and the first portions of their eigenvectors  $Z^i$  yield the one-body propagator according to Eq. (4). The severe growth in the dimension of the Dyson matrix can be handled by projecting the set of the energies configurations to a smaller Krylov subspace, and then a multi-pivot Lanczos-type algorithm can be applied as illustrated in Ref. [17].

The ADC is a systematic approach to find expressions for the coupling and interaction matrices appearing in Eq. (19) that include the correlations due to 2NFs, 3NFs, and so on. This is achieved by expanding Eq. (12) in powers of the residual interaction  $\hat{U}$ , the  $2NF \hat{V}$  and  $3NF \hat{W}$  and then by comparing the result with the Goldstone–Feynman perturbative expressions for the self-energy. Formally, we have:

$$\mathbf{M}_{j\alpha} = \mathbf{M}_{j\alpha}^{(\mathrm{I})} + \mathbf{M}_{j\alpha}^{(\mathrm{II})} + \mathbf{M}_{j\alpha}^{(\mathrm{III})} + \dots, \qquad (21)$$

where the term  $\mathbf{M}_{j\alpha}^{(n)}$  is of the  $n^{\text{th}}$  order in the residual interaction. For the backwardin-time coupling matrices we have:

$$\mathbf{N}_{\alpha k} = \mathbf{N}_{\alpha k}^{(\mathrm{I})} + \mathbf{N}_{\alpha k}^{(\mathrm{II})} + \mathbf{N}_{\alpha k}^{(\mathrm{III})} + \dots .$$
(22)

The matrices  $\mathbf{C}$  and  $\mathbf{D}$  can only be the at first order in the residual interaction, but they appear also at the denominators in the spectral representation (12). Thus, they give rise to a geometrical series according to the identity

$$\frac{1}{A-B} = \frac{1}{A} + \frac{1}{A}B\frac{1}{A-B} = \frac{1}{A} + \frac{1}{A}B\frac{1}{A} + \frac{1}{A}B\frac{1}{A}B\frac{1}{A} + \frac{1}{A}B\frac{1}{A}B\frac{1}{A} + \dots$$
(23)

for  $A = \hbar \omega - E$  and  $B = \mathbf{C}$ , **D**.

Using the expressions (21)–(23) in Eq. (12) gives rise to the following expansion

for the energy-dependent irreducible self-energy,

$$\begin{split} \widetilde{\Sigma}_{\alpha\beta}(\omega) &= \sum_{j} \mathbf{M}_{\alpha j}^{(\mathrm{I})\dagger} \left[ \frac{1}{\hbar \omega - E_{j} + \mathrm{i}\eta} \right] \mathbf{M}_{j\beta}^{(\mathrm{I})} \\ &+ \sum_{j} \mathbf{M}_{\alpha j}^{(\mathrm{II})\dagger} \left[ \frac{1}{\hbar \omega - E_{j} + \mathrm{i}\eta} \right] \mathbf{M}_{j\beta}^{(\mathrm{I})} + \sum_{j} \mathbf{M}_{\alpha j}^{(\mathrm{I})\dagger} \left[ \frac{1}{\hbar \omega - E_{j} + \mathrm{i}\eta} \right] \mathbf{M}_{j\beta}^{(\mathrm{II})} \\ &+ \sum_{jj'} \mathbf{M}_{\alpha j}^{(\mathrm{I})\dagger} \left[ \frac{1}{\hbar \omega - E_{j} + \mathrm{i}\eta} \right] \mathbf{C}_{jj'} \left[ \frac{1}{\hbar \omega - E_{j'} + \mathrm{i}\eta} \right] \mathbf{M}_{j'\beta}^{(\mathrm{I})} + \dots \\ &+ \sum_{k} \mathbf{N}_{\alpha k}^{(\mathrm{I})} \left[ \frac{1}{\hbar \omega - E_{k} - \mathrm{i}\eta} \right] \mathbf{N}_{k\beta}^{(\mathrm{I})\dagger} \\ &+ \sum_{k} \mathbf{N}_{\alpha k}^{(\mathrm{II})} \left[ \frac{1}{\hbar \omega - E_{k} - \mathrm{i}\eta} \right] \mathbf{N}_{k\beta}^{(\mathrm{I})\dagger} + \sum_{k} \mathbf{N}_{\alpha k}^{(\mathrm{I})} \left[ \frac{1}{\hbar \omega - E_{k} - \mathrm{i}\eta} \right] \mathbf{N}_{k\beta}^{(\mathrm{II})\dagger} + \sum_{k} \mathbf{N}_{\alpha k}^{(\mathrm{II})} \left[ \frac{1}{\hbar \omega - E_{k} - \mathrm{i}\eta} \right] \mathbf{N}_{k\beta}^{(\mathrm{II})\dagger} + \sum_{k k'} \mathbf{N}_{\alpha k}^{(\mathrm{II})} \left[ \frac{1}{\hbar \omega - E_{k} - \mathrm{i}\eta} \right] \mathbf{D}_{kk'} \left[ \frac{1}{\hbar \omega - E_{k'} - \mathrm{i}\eta} \right] \mathbf{N}_{k'\beta}^{(\mathrm{II})\dagger} + \dots,$$

where we show all contributions up to the second and third order. The procedure is to compare term by term the formal expansion (24) with the calculated Goldstonetype diagrams. One then extracts the minimal expressions for the matrices  $\mathbf{M}$ ,  $\mathbf{N}$ ,  $\mathbf{C}$ and  $\mathbf{D}$  given in terms of the transitions amplitudes of Eqs. (5)–(6) and the quasiparticle energies of Eqs. (8)–(9), that ensure consistency with the standard perturbative expansion up to order n. The content of the ADC(n) expansion is far from trivial when one moves from the second to the third order: in fact the structure of the thirdorder terms in Eq. (24) as analytic functions in the energy plane, does not match the general spectral representation of Eq. (12) which is required for the correct self-energy. However, once  $\mathbf{M}$ ,  $\mathbf{N}$ ,  $\mathbf{C}$  and  $\mathbf{D}$  are found one can insert them in the correct analytical representation of Eqs. (12) and (19). As a result, the ADC(n) approach will include selected contributions at order higher than n, as well as all-order non-perturbative resummations as shown by Eq. (23).

### 4 ADC equations up to the third order

In this section we collect the building blocks of the ADC at the second order and present a selected set of coupling and interaction matrices that play a dominant role at the third order in a sense to be specified in the following discussion.

All diagrams discussed in this work are one-particle irreducible, skeleton and interaction-irreducible diagrams. When limiting oneself to interaction-irreducible diagrams only, one needs to substitute the original one- and two-nucleon residual interactions,  $-\hat{U}$  an  $\hat{V}$ , by corresponding effective interactions which we label respectively  $\tilde{U}$ and  $\tilde{V}$  and represent diagrammatically as wavy lines. The latter contain averaged contributions from 3NFs that account for the discarded interaction-reducible diagrams. Hence, one reduces the number of perturbative terms (i. e., diagrams) that need to be dealt with. A detailed exposition of these aspects and the extension of Feynman rules to the case of many-nucleon interactions is beyond the scope of the present work. The interested reader is referred to the thorough discussion in Ref. [12]. For the present discussion, we only need to keep in mind that the 2NFs in Figs. 1a

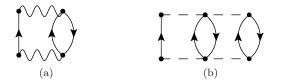


Figure 1: One-particle irreducible, skeleton and interaction-irreducible self-energy diagrams appearing at second order in the perturbative expansion of the self-energy. The wiggly lines represent the effective  $2NF \tilde{V}$  containing averaged 3NF components, while the long-dashed lines represent the interaction-irreducible 3NF,  $\hat{W}$ .

are effective interactions which contain the most 'trivial' contributions of  $\hat{W}$  in the sense that they do not require any extension of the formalism and computer codes previously developed for pure two-body interactions.

## 4.1 ADC(2) building blocks

At the second order and with 3NFs, the dynamic self-energy is composed by the two diagrams depicted in Fig. 1. The main topological difference between them is given by the fact that Fig. 1a propagates 2p1h and 2h1p as intermediate states, whereas the diagram of Fig. 1b contains irreducible 3NFs that generate 3p2h and 3h2p ISCs. Since the latter are energetically less favorable, they are expected to play a minor role at the Fermi surface and to contribute weakly to the total ground state energy. Following the same argument, we can expect that the third-order diagrams containing 2p1hand 2h1p ISCs discussed in Section 4.2 (see Fig. 3), are more important than those with 3p2h and 3h2p configurations at the same order.

To define the ADC(2) approximation scheme, we present the explicit expressions of the coupling and interaction matrices contained in the diagrams of Fig. 1. Unless otherwise stated, in this section and in the rest of the paper, we adopt the Einstein's convention of summing over repeated indexes for both model-space s. p. states ( $\alpha, \beta, ...$ ) and the particle and hole orbits ( $n_1, n_2, ..., k_1, k_2, ...$ ). We also use collective indexes for ISCs according to the notation set in Eqs. (14)–(15) where appropriate.

We show first the expressions for the energy-dependent self-energy of Fig. 1a,

$$\widetilde{\Sigma}_{\alpha\beta}^{(1a)}(\omega) = \frac{1}{2} \widetilde{V}_{\alpha\epsilon,\gamma\rho} \left( \sum_{n_1,n_2,k_3} \frac{(\mathcal{X}_{\gamma}^{n_1} \, \mathcal{X}_{\rho}^{n_2} \, \mathcal{Y}_{\epsilon}^{k_3})^* \, \mathcal{X}_{\mu}^{n_1} \, \mathcal{X}_{\nu}^{n_2} \, \mathcal{Y}_{\lambda}^{k_3}}{\hbar\omega - (\varepsilon_{n_1}^+ + \varepsilon_{n_2}^+ - \varepsilon_{k_3}^-) + i\eta} + \sum_{k_1,k_2,n_3} \frac{\mathcal{Y}_{\gamma}^{k_1} \, \mathcal{Y}_{\rho}^{k_2} \, \mathcal{X}_{\epsilon}^{n_3} (\mathcal{Y}_{\mu}^{k_1} \, \mathcal{Y}_{\nu}^{k_2} \, \mathcal{X}_{\lambda}^{n_3})^*}{\hbar\omega - (\varepsilon_{k_1}^- + \varepsilon_{k_2}^- - \varepsilon_{n_3}^+) - i\eta} \right) \widetilde{V}_{\mu\nu,\beta\lambda}.$$
(25)

and in Fig. 1b,

$$\widetilde{\Sigma}_{\alpha\beta}^{(1b)}(\omega) = \frac{1}{12} W_{\alpha\gamma\delta,\xi\tau\sigma} \left( \sum_{\substack{n_1,n_2,n_3\\k_4,k_5}} \frac{(\mathcal{X}_{\xi}^{n_1} \, \mathcal{X}_{\tau}^{n_2} \, \mathcal{X}_{\sigma}^{n_3} \, \mathcal{Y}_{\delta}^{k_4} \, \mathcal{Y}_{\gamma}^{k_5})^* \, \mathcal{X}_{\mu}^{n_1} \, \mathcal{X}_{\nu}^{n_2} \, \mathcal{X}_{\lambda}^{n_3} \, \mathcal{Y}_{\rho}^{k_4} \, \mathcal{Y}_{\eta}^{k_5}}{\hbar\omega - (\varepsilon_{n_1}^+ + \varepsilon_{n_2}^+ + \varepsilon_{n_3}^+ - \varepsilon_{k_4}^- - \varepsilon_{k_5}^-) + i\eta} \right. \\ \left. + \sum_{\substack{k_1,k_2,k_3\\n_4,n_5}} \frac{\mathcal{Y}_{\xi}^{k_1} \, \mathcal{Y}_{\tau}^{k_2} \, \mathcal{Y}_{\sigma}^{k_3} \, \mathcal{X}_{\delta}^{n_4} \, \mathcal{X}_{\gamma}^{n_5} \, (\mathcal{Y}_{\mu}^{k_1} \, \mathcal{Y}_{\nu}^{k_2} \, \mathcal{Y}_{\lambda}^{k_3} \, \mathcal{X}_{\rho}^{n_4} \, \mathcal{X}_{\eta}^{n_5})^*}{\hbar\omega - (\varepsilon_{k_1}^- + \varepsilon_{k_2}^- + \varepsilon_{k_3}^- - \varepsilon_{n_4}^+ - \varepsilon_{n_5}^+) - i\eta} \right) W_{\mu\nu\lambda,\beta\eta\rho}.$$
(26)

These expressions at the second order in the Feynman–Goldstone perturbative expansion, already match the second-order terms in the analogous expansion of the self-energy [the first and fourth lines in Eq. (24)]. Since they are already in the correct form of the spectral representation, Eq. (12), it is easy to read the coupling matrices at the ADC(2) level directly from them. In the first line of Eq. (25), we find the coupling matrix

$$\mathbf{M}_{(n_1 n_2 k_3)\alpha}^{(\mathrm{I}\text{-}2N)} \equiv \frac{1}{\sqrt{2}} \,\mathcal{X}_{\mu}^{n_1} \,\mathcal{X}_{\nu}^{n_2} \,\mathcal{Y}_{\lambda}^{k_3} \,\widetilde{V}_{\mu\nu,\alpha\lambda},\tag{27}$$

while in the backward-in-time part [the second line of Eq. (25)] we have

$$\mathbf{N}_{\alpha(k_1k_2n_3)}^{(\mathrm{I}-2N)} \equiv \frac{1}{\sqrt{2}} \,\widetilde{V}_{\alpha\lambda,\mu\nu} \,\mathcal{Y}_{\mu}^{k_1} \,\mathcal{Y}_{\nu}^{k_2} \,\mathcal{X}_{\lambda}^{n_3},\tag{28}$$

that couples the s. p. states to the 2h1p propagator through an effective 2NF. Both these coupling matrices can be depicted as fragments of Goldstone diagrams, as shown in Figs. 2a and 2c.

The matrix coupling to 3p2h ISCs is found from Eq. (26) and comes from the diagram of Fig. 1b,

$$\mathbf{M}_{(n_1n_2n_3k_4k_5)\alpha}^{(\mathrm{I}\text{-}3N)} \equiv \frac{1}{\sqrt{12}} \,\mathcal{X}_{\mu}^{n_1} \,\mathcal{X}_{\nu}^{n_2} \,\mathcal{X}_{\lambda}^{n_3} \,\mathcal{Y}_{\rho}^{k_4} \,\mathcal{Y}_{\eta}^{k_5} \,W_{\mu\nu\lambda,\alpha\eta\rho}\,,\tag{29}$$

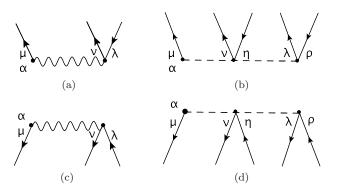


Figure 2: Diagrams of the ADC(2) coupling matrices containing effective 2N interaction  $\tilde{V}$  (left column) and interaction-irreducible  $3NF \hat{W}$  (right column). The coupling matrices (a) and (c) connect with 2p1h and 2h1p ISCs respectively (see Eqs. (27,28)), while the coupling matrices (b) and (d) connect with 3p2h and 3h2p ISCs respectively [see Eqs. (29)–(30)]. The diagrams 2a and 2b contribute to  $\mathbf{M}^{(1)}$ , while 2c and 2d contribute to  $\mathbf{N}^{(1)}$ .

while the coupling matrix to 3h2p ISCs has the following expression:

$$\mathbf{N}_{\alpha(k_1k_2k_3n_4n_5)}^{(\mathrm{I}-3N)} \equiv \frac{1}{\sqrt{12}} W_{\alpha\eta\rho,\mu\nu\lambda} \,\mathcal{Y}_{\mu}^{k_1} \,\mathcal{Y}_{\nu}^{k_2} \,\mathcal{Y}_{\lambda}^{k_3} \,\mathcal{X}_{\rho}^{n_4} \,\mathcal{X}_{\eta}^{n_5}. \tag{30}$$

Their representation as fragments of Goldstone diagrams is given in Figs. 2b and 2d, respectively.

All four expressions of Eqs. (27)–(30) are building blocks of the ADC(2). These complete the set of coupling matrices needed to reproduce the second order terms (the first and fourth rows) in Eq. (24) and no interaction matrix is needed at this order. Hence, the ADC(2) working equations are finally summarized by Eq. (13) and the following expressions:

$$\mathbf{M}_{j\alpha}^{(\mathrm{I})} = \begin{cases} \mathbf{M}_{r\alpha}^{(\mathrm{I}-2N)} & \text{for } j = r = (n_1 n_2 k_3), \\ \mathbf{M}_{q\alpha}^{(\mathrm{I}-3N)} & \text{for } j = q = (n_1 n_2 n_3 k_4 k_5), \end{cases}$$
(31)

$$\mathbf{N}_{\alpha k}^{(\mathrm{I})} = \begin{cases} \mathbf{N}_{\alpha s}^{(\mathrm{I}-2N)} & \text{for } k = s = (k_1 k_2 n_3), \\ \mathbf{N}_{\alpha u}^{(\mathrm{I}-3N)} & \text{for } k = u = (k_1 k_2 k_3 n_4 n_5), \end{cases}$$
(32)

$$\mathbf{C}_{jj'} = 0, \tag{33}$$

$$\mathbf{D}_{kk'} = \mathbf{0}.\tag{34}$$

In ADC(2), the coupling matrices are linked directly without any intermediate interaction insertion, therefore the interaction matrices  $\mathbf{C}$  and  $\mathbf{D}$  in Eqs. (33)–(34) are set to zero. As we show below, this is not anymore true for ADC(3), where the interaction matrices  $\mathbf{C}$  and  $\mathbf{D}$  no longer vanish and give rise to infinite (and non-perturbative) resummations of diagrams.

#### 4.2 ADC(3) building blocks with 2p1h and 2h1p ISCs

The perturbative expansion of the self-energy generates 17 interaction-irreducible Feynman diagrams at the third order [12]. Of these, only the three shown in Fig. 3 propagate at most 2p1h and 2h1p ISCs, whereas the remaining diagrams (not shown here) entail at least some contribution from the 3p2h or 3h2p configurations. Moreover, Figs. 3a and 3b are the sole diagrams that do not involve any interaction-irreducible 3N term. Given that the three-body forces are weaker for most systems than the corresponding two-body ones<sup>1</sup>, we expect that the contributions of Fig. 3a and 3b are the most important and that the diagram 3c is the next in order of relevance, while the remaining 14 diagrams will not be dominant. In this section, we present the explicit expressions of the coupling and interaction matrices entering the ADC(3) formalism at the third order, as derived from the three aforementioned diagrams.

As for the second order, a set of expressions for the matrices  $\mathbf{M}$ ,  $\mathbf{N}$ ,  $\mathbf{C}$ ,  $\mathbf{D}$  and E at ADC(3) is obtained from the direct comparison between the equations of the Feynman diagrams of Fig. 3, with the general form of the self-energy in Eq. (24). The different terms can be organized according to the kind of interactions appearing in their contribution. For instance, the diagrams 3a and 3b give contributions to the coupling matrices  $\mathbf{M}^{(\text{II})}$  and  $\mathbf{N}^{(\text{II})}$  that involve two effective 2N interactions and will be labelled with a "2N 2N" superscript.

<sup>&</sup>lt;sup>1</sup>For nuclear physics, one may estimate that  $\langle \hat{W} \rangle \approx \frac{1}{10} \langle \hat{V} \rangle [18, 19]$ .

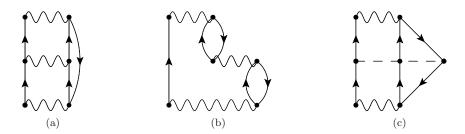


Figure 3: Three one-particle irreducible, skeleton and interaction-irreducible selfenergy diagrams appearing at third order in the perturbative expansion of  $\tilde{\Sigma}(\omega)$ . Only the third-order diagrams with at most 2p1h and 2h1p intermediate states are shown.

Figures 3a and 3b generate all order summations of ladder and ring diagrams, respectively. These contain *only* effective 2NFs and their ADC(3) equations are well known [14,16]. Hence, we simply state the results here. The forward-in-time coupling matrix arising from Fig. 3a is given by

$$\mathbf{M}_{(n_1 n_2 k_3)\alpha}^{(2N\ 2N\ a)} \equiv \frac{1}{2\sqrt{2}} \frac{\mathcal{X}_{\rho}^{n_1} \mathcal{X}_{\sigma}^{n_2} V_{\rho\sigma,\gamma\delta} \mathcal{Y}_{\gamma}^{k_4} \mathcal{Y}_{\delta}^{k_5}}{\varepsilon_{k_4}^- + \varepsilon_{k_5}^- - \varepsilon_{n_1}^+ - \varepsilon_{n_2}^+} \left(\mathcal{Y}_{\mu}^{k_4} \mathcal{Y}_{\nu}^{k_5}\right)^* \mathcal{Y}_{\lambda}^{k_3} \widetilde{V}_{\mu\nu,\alpha\lambda}.$$
(35)

The ring diagram of Fig. 3b gives rise to the forward-in-time coupling matrix,

$$\mathbf{M}_{(n_{1}n_{2}k_{3})\alpha}^{(2N\ 2N\ b)} = \frac{1}{\sqrt{2}} \left( \frac{\mathcal{X}_{\sigma}^{n_{2}} \mathcal{Y}_{\delta}^{k_{3}} \widetilde{V}_{\sigma\rho,\delta\gamma} \mathcal{Y}_{\gamma}^{k_{5}} \mathcal{X}_{\rho}^{n_{4}}}{\varepsilon_{k_{3}}^{-} - \varepsilon_{n_{2}}^{+} + \varepsilon_{k_{5}}^{-} - \varepsilon_{n_{4}}^{+}} \mathcal{X}_{\mu}^{n_{1}} (\mathcal{Y}_{\nu}^{k_{5}} \mathcal{X}_{\lambda}^{n_{4}})^{*} \widetilde{V}_{\mu\nu,\alpha\lambda} - \frac{\mathcal{X}_{\sigma}^{n_{1}} \mathcal{Y}_{\delta}^{k_{3}} \widetilde{V}_{\sigma\rho,\delta\gamma} \mathcal{Y}_{\gamma}^{k_{5}} \mathcal{X}_{\rho}^{n_{4}}}{\varepsilon_{k_{3}}^{-} - \varepsilon_{n_{1}}^{+} + \varepsilon_{k_{5}}^{-} - \varepsilon_{n_{4}}^{+}} \mathcal{X}_{\mu}^{n_{2}} (\mathcal{Y}_{\nu}^{k_{5}} \mathcal{X}_{\lambda}^{n_{4}})^{*} \widetilde{V}_{\mu\nu,\alpha\lambda} \right), \quad (36)$$

which is explicitly antisymmetrized with respect to the  $n_1$  and  $n_2$  fermion lines. The diagrammatic representations of the two coupling matrices of Eqs. (35) and (36) are depicted in Figs. 4a and 4b, respectively.

For the same self-energy diagrams of Figs. 3a and 3b but from the backward-intime Goldstone diagrams, we find the coupling matrices

$$\mathbf{N}_{\alpha(k_1k_2n_3)}^{(2N\ 2N\ a)} \equiv \frac{1}{2\sqrt{2}} \widetilde{V}_{\alpha\lambda,\mu\nu} \,\mathcal{X}_{\lambda}^{n_3} (\mathcal{X}_{\mu}^{n_4} \,\mathcal{X}_{\nu}^{n_5})^* \,\frac{\mathcal{X}_{\rho}^{n_4} \,\mathcal{X}_{\sigma}^{n_5} \,\widetilde{V}_{\rho\sigma,\gamma\delta} \,\mathcal{Y}_{\gamma}^{k_1} \,\mathcal{Y}_{\delta}^{k_2}}{\varepsilon_{k_1}^- + \varepsilon_{k_2}^- - \varepsilon_{n_4}^+ - \varepsilon_{n_5}^+} \tag{37}$$

and

$$\mathbf{N}_{\alpha(k_{1}k_{2}n_{3})}^{(2N\ 2N\ b)} \equiv \frac{1}{\sqrt{2}} \left( \widetilde{V}_{\alpha\lambda,\mu\nu} \left( \mathcal{Y}_{\lambda}^{k_{5}} \right)^{*} \mathcal{Y}_{\mu}^{k_{1}} \left( \mathcal{X}_{\nu}^{n_{4}} \right)^{*} \frac{\mathcal{X}_{\sigma}^{n_{4}} \mathcal{Y}_{\delta}^{k_{5}} \widetilde{V}_{\sigma\rho,\delta\gamma} \mathcal{Y}_{\gamma}^{k_{2}} \mathcal{X}_{\rho}^{n_{3}}}{\varepsilon_{k_{2}}^{-} - \varepsilon_{n_{3}}^{+} + \varepsilon_{k_{5}}^{-} - \varepsilon_{n_{4}}^{+}} \right. \\ \left. - \widetilde{V}_{\alpha\lambda,\mu\nu} \left( \mathcal{Y}_{\lambda}^{k_{5}} \right)^{*} \mathcal{Y}_{\mu}^{k_{2}} \left( \mathcal{X}_{\nu}^{n_{4}} \right)^{*} \frac{\mathcal{X}_{\sigma}^{n_{4}} \mathcal{Y}_{\delta}^{k_{5}} \widetilde{V}_{\sigma\rho,\delta\gamma} \mathcal{Y}_{\gamma}^{k_{1}} \mathcal{X}_{\rho}^{n_{3}}}{\varepsilon_{k_{1}}^{-} - \varepsilon_{n_{3}}^{+} + \varepsilon_{k_{5}}^{-} - \varepsilon_{n_{4}}^{+}} \right).$$
(38)

Their diagrammatic representation is displayed in Figs. 4c and 4d respectively, where it is clear that they are linked to the 2h1p propagators.

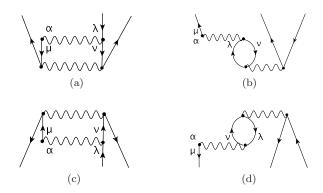


Figure 4: Diagrams of the ADC(3) coupling matrices with two effective 2NFs  $\tilde{V}$  that link to 2p1h ISCs (first row) and 2h1p ISCs (second row). The coupling matrices (a) and (b) correspond to Eqs. (35), (36), while the coupling matrices (c) and (d) correspond to Eqs. (37), (38).

The interaction matrices are found by comparing the third order Goldstone diagrams with double poles to the third and sixth lines of Eq. (24). The interaction matrix connecting 2p1h propagators through a particle-particle (pp), ladder interaction is

$$\mathbf{C}_{(n_1 n_2 k_3),(n_4 n_5 k_6)}^{pp} \equiv \frac{1}{2} \,\mathcal{X}_{\mu}^{n_1} \,\mathcal{X}_{\nu}^{n_2} \,\widetilde{V}_{\mu\nu,\lambda\rho} \,(\mathcal{X}_{\lambda}^{n_4} \,\mathcal{X}_{\rho}^{n_5})^* \,\delta_{k_3 k_6},\tag{39}$$

while the one connecting through particle-hole (ph) rings is composed by four terms that arise from the antisymmetrization with respect to the  $n_1$  and  $n_2$  particles to the left and the  $n_4$  and  $n_5$  ones to the right,

$$\mathbf{C}_{(n_1 n_2 k_3),(n_4 n_5 k_6)}^{ph} = \frac{1}{2} \Big( \mathcal{X}_{\nu}^{n_2} \mathcal{Y}_{\rho}^{k_3} \widetilde{V}_{\mu\nu,\lambda\rho} (\mathcal{X}_{\lambda}^{n_5} \mathcal{Y}_{\mu}^{k_6})^* \,\delta_{n_1 n_4} \\ - \mathcal{X}_{\nu}^{n_2} \mathcal{Y}_{\rho}^{k_3} \widetilde{V}_{\mu\nu,\lambda\rho} (\mathcal{X}_{\lambda}^{n_4} \mathcal{Y}_{\mu}^{k_6})^* \,\delta_{n_1 n_5} \\ - \mathcal{X}_{\nu}^{n_1} \mathcal{Y}_{\rho}^{k_3} \widetilde{V}_{\mu\nu,\lambda\rho} (\mathcal{X}_{\lambda}^{n_5} \mathcal{Y}_{\mu}^{k_6})^* \,\delta_{n_2 n_4} \\ + \mathcal{X}_{\nu}^{n_1} \mathcal{Y}_{\rho}^{k_3} \widetilde{V}_{\mu\nu,\lambda\rho} (\mathcal{X}_{\lambda}^{n_4} \mathcal{Y}_{\mu}^{k_6})^* \,\delta_{n_2 n_5} \Big).$$
(40)

In the backward-in-time self-energy Goldstone diagrams, the interaction matrices connecting 2h1p propagators through a hole-hole (hh) interaction lead to

$$\mathbf{D}^{hh}_{(k_1k_2n_3),(k_4k_5n_6)} \equiv -\frac{1}{2} \left( \mathcal{Y}^{k_1}_{\mu} \, \mathcal{Y}^{k_2}_{\nu} \right)^* \widetilde{V}_{\mu\nu,\lambda\rho} \, \mathcal{Y}^{k_4}_{\lambda} \, \mathcal{Y}^{k_5}_{\rho} \, \delta_{n_3n_6}, \tag{41}$$

while the one connecting through a hole-particle (hp) interaction gives

$$\mathbf{D}_{(k_{1}k_{2}n_{3}),(k_{4}k_{5}n_{6})}^{hp} = \frac{1}{2} \Big( (\mathcal{Y}_{\mu}^{k_{2}} \mathcal{X}_{\rho}^{n_{3}})^{*} \widetilde{V}_{\mu\nu,\lambda\rho} \mathcal{Y}_{\lambda}^{k_{5}} \mathcal{X}_{\nu}^{n_{6}} \delta_{k_{1}k_{4}} \\ - (\mathcal{Y}_{\mu}^{k_{2}} \mathcal{X}_{\rho}^{n_{3}})^{*} \widetilde{V}_{\mu\nu,\lambda\rho} \mathcal{Y}_{\lambda}^{k_{4}} \mathcal{X}_{\nu}^{n_{6}} \delta_{k_{1}k_{5}} \\ - (\mathcal{Y}_{\mu}^{k_{1}} \mathcal{X}_{\rho}^{n_{3}})^{*} \widetilde{V}_{\mu\nu,\lambda\rho} \mathcal{Y}_{\lambda}^{k_{5}} \mathcal{X}_{\nu}^{n_{6}} \delta_{k_{2}k_{4}} \\ + (\mathcal{Y}_{\mu}^{k_{1}} \mathcal{X}_{\rho}^{n_{3}})^{*} \widetilde{V}_{\mu\nu,\lambda\rho} \mathcal{Y}_{\lambda}^{k_{4}} \mathcal{X}_{\nu}^{n_{6}} \delta_{k_{2}k_{5}} \Big).$$
(42)

We now turn to the Feynman diagram of Fig. 3c, which is the focus of the present work. To our knowledge, the ADC formulas arising from this term have not been presented before. The Feynman rules give the following expression for it:

$$\Sigma_{\alpha\beta}^{(3c)}(\omega) = -\frac{(\hbar)^4}{4} \int \frac{\mathrm{d}\omega_1}{2\pi \mathrm{i}} \int \frac{\mathrm{d}\omega_2}{2\pi \mathrm{i}} \int \frac{\mathrm{d}\omega_3}{2\pi \mathrm{i}} \int \frac{\mathrm{d}\omega_4}{2\pi \mathrm{i}} \sum_{\substack{\gamma\delta\nu\mu\epsilon\lambda\\\xi\eta\theta\sigma\tau\chi}} \widetilde{V}_{\alpha\gamma,\delta\nu} g_{\xi\gamma}(\omega_3) g_{\nu\lambda}(\omega-\omega_1+\omega_3) \times g_{\delta\epsilon}(\omega_1) W_{\mu\epsilon\lambda,\xi\eta\theta} g_{\theta\tau}(\omega-\omega_2+\omega_4) g_{\eta\sigma}(\omega_2) g_{\chi\mu}(\omega_4) \widetilde{V}_{\sigma\tau,\beta\chi}.$$
(43)

By performing the four integrals in the complex plane, we find six terms corresponding to the different time orderings of three interactions. Altogether we obtain

$$\begin{split} \Sigma_{\alpha\beta}^{(3c)}(\omega) &= \frac{1}{4} \sum_{\substack{\gamma \delta \nu \mu \epsilon \lambda \\ \xi \eta \theta \sigma \tau \chi}} \widetilde{V}_{\alpha\gamma,\delta\nu} W_{\epsilon\lambda\mu,\eta\theta\xi} \widetilde{V}_{\sigma\tau,\beta\chi} \\ &\times \left( -\sum_{\substack{n_1n_2k_3 \\ n_4n_5k_6}} \frac{(\mathcal{X}_{\delta}^{n_1} \mathcal{X}_{\nu}^{n_2} \mathcal{Y}_{\gamma}^{k_3})^* \mathcal{X}_{\epsilon}^{n_1} \mathcal{X}_{\lambda}^{n_2} \mathcal{Y}_{\xi}^{k_3} (\mathcal{X}_{\eta}^{n_4} \mathcal{X}_{\theta}^{n_5} \mathcal{Y}_{\mu}^{k_6})^* \mathcal{X}_{\tau}^{n_4} \mathcal{X}_{\tau}^{n_5} \mathcal{Y}_{\chi}^{k_6}}{(\hbar\omega - (\varepsilon_{n_1}^+ + \varepsilon_{n_2}^+ - \varepsilon_{k_3}^-) + i\eta) (\hbar\omega - (\varepsilon_{n_4}^+ + \varepsilon_{n_5}^+ - \varepsilon_{k_6}^-) + i\eta)} \right. \\ &+ \sum_{\substack{k_1k_2n_3 \\ n_4n_5k_6}} \frac{\mathcal{Y}_{\delta}^{k_1} \mathcal{Y}_{\nu}^{k_2} \mathcal{X}_{\gamma}^{n_3} (\mathcal{Y}_{\epsilon}^{k_1} \mathcal{Y}_{\lambda}^{k_2} \mathcal{Y}_{\mu}^{k_6} \mathcal{X}_{\eta}^{n_4} \mathcal{X}_{\theta}^{n_5} \mathcal{X}_{\xi}^{n_3})^* \mathcal{X}_{\sigma}^{n_4} \mathcal{X}_{\tau}^{n_5} \mathcal{Y}_{\chi}^{k_6}}{(\hbar\omega - (\varepsilon_{n_4}^+ + \varepsilon_{n_5}^+ - \varepsilon_{n_5}^+ - \varepsilon_{n_5}^+) (\hbar\omega - (\varepsilon_{n_4}^+ + \varepsilon_{n_5}^+ - \varepsilon_{h_6}^+) + i\eta)} \right. \\ &+ \sum_{\substack{k_1k_2n_3 \\ n_4n_5k_6}} \frac{(\mathcal{X}_{\delta}^{n_4} \mathcal{X}_{\nu}^{n_5} \mathcal{Y}_{\delta}^{k_6})^* \mathcal{X}_{\epsilon}^{n_4} \mathcal{X}_{\lambda}^{n_5} \mathcal{X}_{\mu}^{n_3} \mathcal{Y}_{\eta}^{h_4} \mathcal{Y}_{\theta}^{k_2} \mathcal{Y}_{\xi}^{k_6} (\mathcal{Y}_{\sigma}^{n_4} \mathcal{Y}_{\tau}^{n_5} \mathcal{X}_{\chi}^{n_3})^*}{(\hbar\omega - (\varepsilon_{n_4}^- + \varepsilon_{n_5}^+ - \varepsilon_{n_3}^-) - i\eta) (\varepsilon_{\mu}^- + \varepsilon_{\mu_5}^- - \varepsilon_{\mu_5}^+) - i\eta)} \right. \\ &- \sum_{\substack{k_1k_2n_3 \\ k_4k_5n_6}} \frac{\mathcal{Y}_{\delta}^{k_1} \mathcal{Y}_{\nu}^{k_2} \mathcal{X}_{\eta}^{n_3} (\mathcal{Y}_{\epsilon}^{k_1} \mathcal{Y}_{\lambda}^{k_2} \mathcal{Y}_{\mu}^{n_3} \mathcal{Y}_{\eta}^{n_4} \mathcal{X}_{\theta}^{n_5} \mathcal{X}_{\xi}^{n_3})^* \mathcal{X}_{\sigma}^{n_4} \mathcal{X}_{\tau}^{n_5} \mathcal{Y}_{\chi}^{k_6}}}{(\hbar\omega - (\varepsilon_{h_1}^- + \varepsilon_{h_2}^- - \varepsilon_{n_3}^-) - i\eta) (\hbar\omega - (\varepsilon_{h_4}^- + \varepsilon_{h_5}^- - \varepsilon_{h_6}^+) - i\eta)} \right. \\ &- \sum_{\substack{k_1k_2n_3 \\ n_4n_5k_6}} \frac{\mathcal{Y}_{\delta}^{k_1} \mathcal{Y}_{\nu}^{k_2} \mathcal{X}_{\eta}^{n_3} (\mathcal{Y}_{\epsilon}^{k_1} \mathcal{Y}_{\lambda}^{k_2} \mathcal{Y}_{\mu}^{k_3} \mathcal{X}_{\eta}^{n_4} \mathcal{X}_{\theta}^{n_5} \mathcal{X}_{\xi}^{n_3})^* \mathcal{X}_{\sigma}^{n_4} \mathcal{X}_{\tau}^{n_5} \mathcal{Y}_{\chi}^{k_6}}}{(\hbar\omega - (\varepsilon_{h_1}^- + \varepsilon_{h_2}^- - \varepsilon_{n_3}^-) - i\eta) (\delta\omega - (\varepsilon_{h_4}^- + \varepsilon_{h_5}^- - \varepsilon_{h_4}^- - \varepsilon_{h_5}^+)})} \\ &- \sum_{\substack{k_1k_2n_3 \\ n_4n_5k_6}} \frac{\mathcal{Y}_{\delta}^{k_1} \mathcal{Y}_{\mu}^{k_2} \mathcal{Y}_{\mu}^{k_6} \mathcal{Y}_{\mu}^{k_3} \mathcal{Y}_{\mu}^{n_4} \mathcal{Y}_{\theta}^{n_5} \mathcal{Y}_{\xi}^{k_6} (\mathcal{Y}_{\sigma}^{n_4} \mathcal{Y}_{\tau}^{n_5} \mathcal{Y}_{\chi}^{n_3})^*}}{(\hbar\omega - (\varepsilon_{h_1}^- + \varepsilon_{h_2}^- - \varepsilon_{h_3}^- - \varepsilon_{h_3}^- - \varepsilon_{h_4}^- - \varepsilon_{h_5}^+)} (\hbar\omega - (\varepsilon_{h_4}^- - \varepsilon_{h_5}^- - \varepsilon_{h_3}^- - \varepsilon_{h_3}$$

where the first (last) three terms correspond to forward-in-time (backward-in-time) Goldstone diagrams.

By comparing to the third order terms in Eq. (24), one sees that the new contributions to the coupling matrices contain one effective 2NF and one interactionirreducible 3NF. The following forward-in-time matrix can be singled out from either the second or third line of Eq. (44),

$$\mathbf{M}_{(n_1 n_2 k_3)\alpha}^{(2N\ 3N\ a)} \equiv \frac{1}{2\sqrt{2}} \frac{\mathcal{X}_{\xi}^{n_4} \,\mathcal{X}_{\rho}^{n_1} \,\mathcal{X}_{\sigma}^{n_2} \,W_{\xi\rho\sigma,\zeta\eta\theta} \,\mathcal{Y}_{\zeta}^{k_3} \,\mathcal{Y}_{\eta}^{k_5} \,\mathcal{Y}_{\theta}^{k_6}}{\varepsilon_{k_3}^- + \varepsilon_{k_5}^- - \varepsilon_{n_1}^+ - \varepsilon_{n_2}^+ - \varepsilon_{n_4}^+} \,(\mathcal{Y}_{\mu}^{k_5} \,\mathcal{Y}_{\nu}^{k_6} \,\mathcal{X}_{\lambda}^{n_4})^* \,\widetilde{V}_{\mu\nu,\alpha\lambda} \,, \quad (45)$$



Figure 5: Diagrams of the ADC(3) coupling matrices with one effective  $2NF \tilde{V}$  and one interaction-irreducible  $3NF \hat{W}$ . The coupling matrix (a) is linked to 2p1h ISCs and corresponds to Eq. (45), while (b) is linked to 2h1p ISCs and corresponds to Eq. (46).

while in the last two lines of Eq. (44) we read the backward-in-time coupling matrix:

$$\mathbf{N}_{\alpha(k_{1}k_{2}n_{3})}^{(2N\ 3N\ a)} \equiv -\frac{1}{2\sqrt{2}} \,\widetilde{V}_{\alpha\lambda,\mu\nu} \, (\mathcal{Y}_{\lambda}^{k_{4}} \, \mathcal{X}_{\mu}^{n_{5}} \, \mathcal{X}_{\nu}^{n_{6}})^{*} \, \frac{\mathcal{X}_{\rho}^{n_{3}} \, \mathcal{X}_{\sigma}^{n_{5}} \, \mathcal{X}_{\xi}^{n_{6}} \, W_{\rho\sigma\xi,\theta\zeta\eta} \, \mathcal{Y}_{\theta}^{k_{4}} \, \mathcal{Y}_{\zeta}^{k_{1}} \, \mathcal{Y}_{\eta}^{k_{2}}}{\varepsilon_{\overline{k_{1}}} + \varepsilon_{\overline{k_{2}}}^{-} + \varepsilon_{\overline{k_{4}}}^{-} - \varepsilon_{n_{3}}^{+} - \varepsilon_{n_{5}}^{+} - \varepsilon_{n_{6}}^{+}}.$$

$$(46)$$

The diagrammatic representations of Eqs. (45) and (46) are displayed in Fig. 5.

The only interaction matrix that connects 2p1h ISCs through a 3NF is found from the first term of Eq. (44),

$$\mathbf{C}_{(n_1n_2k_3),(n_4n_5k_6)}^{3N} \equiv -\frac{1}{2} \,\mathcal{X}_{\nu}^{n_1} \,\mathcal{X}_{\mu}^{n_2} \,\mathcal{Y}_{\rho}^{k_3} \,W_{\nu\mu\lambda,\epsilon\eta\rho} \,(\mathcal{X}_{\epsilon}^{n_4} \,\mathcal{X}_{\eta}^{n_5} \,\mathcal{Y}_{\lambda}^{k_6})^*, \tag{47}$$

which is explicitly antisymmetric in the particle indexes. With Eqs. (47) and (27) we can rewrite the first term of Eq. (44) as

$$\mathbf{M}_{\alpha r}^{\dagger (\mathrm{I}\text{-}2N)} \, \frac{1}{\hbar\omega - E_r} \, \mathbf{C}_{rr'}^{3N} \, \frac{1}{\hbar\omega - E_{r'}} \, \mathbf{M}_{r'\beta}^{(\mathrm{I}\text{-}2N)}. \tag{48}$$

The expression (48) contains only the first order contribution in the interaction matrix expansion corresponding to the second term in the r. h. s. of Eq. (23) for  $B = \mathbf{C}^{3N}$ . This is resummed to all order by diagonalizing the Dyson matrix (19), which will automatically include *all* the higher order terms in the expansion.

From the fourth term of Eq. (44), we single out the only backward-in-time interaction matrix connecting two 2h1p configurations through the 3N interaction, that is

$$\mathbf{D}_{(k_{1}k_{2}n_{3}),(k_{4}k_{5}n_{6})}^{3N} \equiv -\frac{1}{2} \left( \mathcal{Y}_{\nu}^{k_{1}} \mathcal{Y}_{\mu}^{k_{2}} \mathcal{X}_{\rho}^{n_{3}} \right)^{*} W_{\nu\mu\lambda,\epsilon\eta\rho} \mathcal{Y}_{\epsilon}^{k_{4}} \mathcal{Y}_{\eta}^{k_{5}} \mathcal{X}_{\lambda}^{n_{6}},$$
(49)

which is also explicitly antisymmetric in the hole indexes. With Eqs. (49) and (28) we associate the fourth term of Eq. (44) to rewrite it as

$$\mathbf{N}_{\alpha s}^{(\mathrm{I}-2N)} \frac{1}{\hbar\omega - E_s} \mathbf{D}_{ss'}^{3N} \frac{1}{\hbar\omega - E_{s'}} \mathbf{N}_{s'\beta}^{\dagger(\mathrm{I}-2N)}.$$
(50)

We stress again the fact that Eq. (50), being a first-order term in  $\mathbf{D}^{3N}$ , is resummed with *all* other higher order contributions when solving the Dyson equation.

Finally, the ADC(3) working equations for the set of Feynman diagrams in Fig. 3

is summarized by the following expressions:

$$\mathbf{M}_{j\alpha}^{(\mathrm{II})} = \mathbf{M}_{(n_1 n_2 k_3)\alpha}^{(2N \ 2N \ a)} + \mathbf{M}_{(n_1 n_2 k_3)\alpha}^{(2N \ 2N \ b)} + \mathbf{M}_{(n_1 n_2 k_3)\alpha}^{(2N \ 3N \ a)},$$
(51)

$$\mathbf{N}_{\alpha k}^{(\mathrm{II})} = \mathbf{N}_{\alpha (k_1 k_2 n_3)}^{(2N \ 2N \ a)} + \mathbf{N}_{\alpha (k_1 k_2 n_3)}^{(2N \ 2N \ b)} + \mathbf{N}_{\alpha (k_1 k_2 n_3)}^{(2N \ 3N \ a)},$$
(52)

$$\mathbf{C}_{jj'} = \mathbf{C}_{(n_1 n_2 k_3), (n_4 n_5 k_6)}^{pp} + \mathbf{C}_{(n_1 n_2 k_3), (n_4 n_5 k_6)}^{ph} + \mathbf{C}_{(n_1 n_2 k_3), (n_4 n_5 k_6)}^{3N},$$
(53)

$$\mathbf{D}_{kk'} = \mathbf{D}_{(k_1k_2n_3),(k_4k_5n_6)}^{hh} + \mathbf{D}_{(k_1k_2n_3),(k_4k_5n_6)}^{hp} + \mathbf{D}_{(k_1k_2n_3),(k_4k_5n_6)}^{3N}.$$
 (54)

At the third order, besides the equations summarized above, there are the coupling and interaction matrices imposed by the remaining 14 one-particle irreducible, skeleton and interaction-irreducible self-energy diagrams, which are topologically distinct from Fig. 3 [12]. The expressions of the coupling and interaction matrices derived from all these diagrams contribute to the 3p2h and 3h2p sectors of Eq. (19) [20].

## 5 Summary and outlook

We have shown the working equations for the ADC(3) formalism applied to the irreducible self-energy in the SCGF formalism with 2NFs and 3NFs. This formalism allows an efficient and accurate numerical implementation for the solution of the Dyson equation, which is recast as an energy eigenvalue problem. Moreover, within a given order, the matrix form of the Dyson equation allows the infinite resummation of certain classes of diagrams, specifically ladder and ring diagrams, preserving the non-perturbative nature of the SCGF approach.

The minimal expressions for both coupling and interaction matrices required to conform to the structure of the self-energy as analytic function in the energy plane, have been revisited completely at the ADC(2) level. We have displayed the most important terms at the third order, and we derived for the first time the coupling and interaction matrices of the Feynman diagram in Fig. 3c containing one interaction-irreducible 3NF. This term is relevant because it is the only irreducible 3NF insertion that links to the dominant ISCs in the self-energy, that is 2p1h and 2h1p intermediate excitations. The complete ADC(3) working equations for the Dyson SCGF approach will be presented in a forthcoming publication [20], while the extension of the Gorkov SCGF formalism of Ref. [7] to ADC(3) is a part of future plans.

## References

- J. P. Vary, in Proc. Int. Conf. Nucl. Theor. Supercomputing Era (NTSE-2013), Ames, IA, USA, May 13-17, 2013, eds. A. M. Shirokov and A. I. Mazur. Pacific National University, Khabarovsk, Russia, 2014, p. 15, http://ntse-2013.khb.ru/Proc/JPVary.pdf.
- [2] B. R. Barrett, P. Navrátil and J. P. Vary, Rep. Prog. Phys. 69, 131 (2013).
- [3] G. Hagen, T. Papenbrock, M. Hjorth-Jensen and D. J. Dean, Rep. Prog. Phys. 77, 096302 (2014).

- [4] H. Hergert, S. Bogner, T. Morris, A. Schwenk and K. Tsukiyama, Phys. Rep. 621, 165 (2016).
- [5] W. Dickhoff and D. Van Neck, Many-body theory exposed! Propagator description of quantum mechanics in many-body systems. World Scientific, Singapore, 2005.
- [6] W. Dickhoff and C. Barbieri, Prog. Part. Nucl. Phys. 52, 377 (2004).
- [7] V. Somà, T. Duguet and C. Barbieri, Phys. Rev. C 84, 064317, (2011).
- [8] A. Idini, C. Barbieri and P. Navrátil, arXiv:1612.01478 [nucl-th] (2016).
- [9] A. Carbone, A. Polls and A. Rios, Phys. Rev. C 88, 044302 (2013).
- [10] A. Cipollone, C. Barbieri and P. Navrátil, Phys. Rev. Lett. 111, 062501 (2013).
- [11] A. Cipollone, C. Barbieri and P. Navrátil, Phys. Rev. C 92, 014306 (2015).
- [12] A. Carbone, A. Cipollone, C. Barbieri, A. Rios and A. Polls, Phys. Rev. C 88, 054326 (2013).
- [13] J. Schirmer, Phys. Rev. A 26, 2395 (1982).
- [14] J. Schirmer, L. S. Cederbaum and O. Walter, Phys. Rev. A 28, 1237 (1983).
- [15] F. Capuzzi and C. Mahaux, Ann. Phys. (NY) 245, 147 (1996).
- [16] C. Barbieri and A. Carbone, arXiv:1611.03923 [nucl-th] (2016).
- [17] V. Somà, C. Barbieri and T. Duguet, Phys. Rev. C 89, 024323 (2014).
- [18] P. Grangé, A. Lejeune, M. Martzolff and J.-F. Mathiot, Phys. Rev. C 40, 1040 (1989).
- [19] E. Epelbaum, H.-W. Hammer and U.-G. Meisner, Rev. Mod. Phys. 81, 1773 (2009).
- [20] F. Raimondi and C. Barbieri, Algebraic diagrammatic construction formalism with three-body interactions, to be published.